

TC-400-NFC-BH(A) (stock code: 3190-872)

Type N-Female Jack Bulkhead

solder-on center contact clamp-on outer contact

INSTALLATION INSTRUCTIONS

(Cable Types: LMR-400; 400 DB 400 FR; 400 ULTRAFLEX; 400 LLPL)









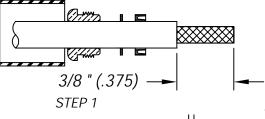






BODY

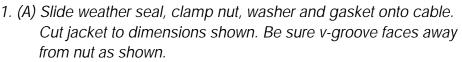
SEAL ...

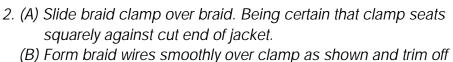


1/16 " (.062)

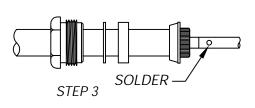
3/16 " (.187)

STFP 2

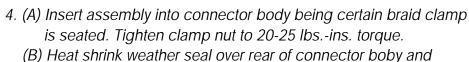




- excess wire even with shoulder.
- (C) Cut conductor and dielectric to dimensions shown.
- (D) Remove any residual plastic from center conductor.
- (E) Deburr center conductor using a fine file.



3. (A) Seat center contact firmly against cable dielectric and soft solder to cable conductor. Use minimal heat to minimize melting of foam dielectric. Remove any excess solder from contact surface.



(B) Heat shrink weather seal over rear of connector boby and down over cable jacket using a hot air gun.

